Sachie Richardson



St Peter's Church Hersham Health & Safety Policy January 2024

St Peter's Church Burwood Road Hersham Surrey KT12 4AA The Health & Safety Policy was reviewed by the PCC on the 16th January 2024 with additions and amendments made principally to include the Women's Institute (WI) Hall.

Our policy, so far as is reasonably practical, is to maintain safe and healthy working conditions, equipment and systems of work for all our employees, casual labour and voluntary helpers, and to provide such information, training and supervision as they need for this purpose.

The PCC is mindful of its duties and obligations as set out in statute. It will use its reasonable framework consistent with its circumstances.

- 1) To review this policy:
 - a) Every two years to ensure it remains relevant to the PCC.
 - b) If and when there are significant changes in relevant regulations.
 - c) If and when there are significant changes in the properties or the use to which they are put.
- 2) To communicate the details of our policy by making a copy available in church and by drawing attention to it in the weekly newsletter every quarter and by making a summary of its provisions available to users of the Church Hall and WI Hall.
- 3) To involve professional expertise on matters that are outside the experience of members of the PCC, or its delegated teams.
- 4) To undertake reviews of the buildings and procedures, assess where changes are recommended and, subject to PCC agreement, carry out such changes in a reasonable time period.

Set out in the sections of this policy is detailed guidance for consideration by members of the PCC and parishioners when undertaking activities that might be impacted by the provisions of the Health & Safety legislation. Whilst the annexes are not part of the policy, the PCC regards the guidance as relevant to its activities and expects that it will be complied with wherever practicable.

Signed

Jackie Richardson Vicar

Spelie Richardson

Date: 28th February 2024

Document History.

Version 1.0 – April 2009, Author Geoff Trickey – First full version.

Version 1.0 – November 2011, Author Geoff Trickey – Review – No changes.

Version 1.1 – November 2013, Author Ian Rose – Minor Amendments.

Version 1.2 – November 2015, Author John Cramp – Minor Amendments.

Version 1.3 – November 2017, Author John Cramp – Amendments and Additions.

Version 1.3 – Amendment to Hall evacuation procedures (July 2018) (JC).

Version 1.3 – Minor amendment to church evacuation point (Dec 2018) (JC).

Version 1.4 – November 2019, Author John Cramp - Amendments and Additions.

Version 1.5 – April 2022, Author Mark Hover – Retyped in Word. Amendments and Additions.

Version 1.6 – January 2024, Author Mark Hover – Amendments and Additions by PCC.

Health & Safety Policy

This document comprises three sections:

Section A – General Statement of policy

Section B – Organisation and responsibilities

Section C – Implementation

Note for those whose attention has been drawn to this document (e.g. employees, voluntary helpers and contractors):

The success of this policy will depend on your cooperation. It is therefore important that you read this document carefully and understand your role and the overall arrangements for Health & Safety.

Contents

A) General Statement of Policy

B)Organisation and responsibilities

- 1. Responsibility for St Peter's Health & Safety Policy.
- 2. Responsibility of the Health & Safety Officer.
- 3. Responsibility of employees and voluntary workers.
- 4. Responsibility of hirers of the Church buildings.
- 5. Maximum numbers in Church Buildings.
- 6. Responsibility of Tenants.

C) Implementation

1.0	Accidents & first aid.
2.0	Fire safety.
3.0	Fire extinguishers.
4.0	Fire alarm system
5.0	Evacuation procedure.
6.0	Action required upon discovering a fire.
7.0	Electrical safety generally.
8.0	Duties of employers and voluntary workers in relation to
	electrical safety.
9.0	Gas equipment safety.
10.0	Hazardous substances.
11.0	Slips, trips, and falls.
12.0	Lighting
13.0	Working at high levels.
14.0	Preparation of food.
15.0	Manual handling.
16.0	Display screen equipment.
17.0	Hazardous buildings / glazing.
18.0	Safeguarding.
19.0	Tower.
20.0	Risk Assessments.
21.0	Contractors.
Annex No1	Diary of activities.
Annex No2	•
Annex No3	•
Annex No4	Location of firefighting equipment in Church.
	=

•

A: General Statement of Policy

- We will endeavour to ensure, so far as reasonably practicable, the health, safety and welfare of all members of the congregation, contractors, visitors and others who may visit the church, churchyard, Church Hall, WI hall and any associated land and buildings.
- 2) The allocation of duties for safety matters and the particular arrangements that we will make to implement our intentions are set out below.
- 3) In order to ensure that Health & Safety matters are kept under review, an item on Health & Safety will be on the agenda for meetings of the Parochial Church Council periodically and employees and voluntary workers will be consulted in order to seek their views on Health & Safety matters.

B: Organisation and responsibilities

1) Responsibility for St Peter's Health & Safety Policy.

Overall responsibility for the preparation and updating of our Health & Safety Policy rests with the Parochial Church Council.

2) Responsibility of the Health & Safety Officer.

Mr Mark Hover is the Health & Safety Officer and as such carries the responsibility for the day-to-day implementation of the arrangements outlined in this policy except for the following which are the responsibility of the person designated below:

Safeguarding (see section C.18) – Mrs Lynne Watson. Bell ringing, bell tower, and tours thereof (see section C.19) – Mr D Mealor.

In particular the responsibility of the Health & Safety Officer shall be to:

- a) Be familiar with Health & Safety regulations as far as they concern church premises, and associated Halls.
- b) Be familiar with Health & Safety policy and arrangements and ensure they are observed.
- c) Ensure so far as reasonably practicable, that safe systems of work are in place.
- d) Ensure that the church and associated Halls are clean and tidy.
- e) Ensure in conjunction with Elmbridge Borough Council, that the churchyard is properly maintained.
- f) Ensure that safety equipment and clothing is provided and used by all personnel where this is required.
- g) Ensure that adequate access and egress is maintained.
- h) Ensure adequate firefighting equipment is available and maintained.

B: Organisation and responsibilities (Cont.)

3) Responsibility of employees and voluntary workers.

All employees and voluntary workers have a responsibility to co-operate in the implementation of the provisions of this section of our Health & Safety Policy and to take reasonable care of themselves and others whilst on church business or premises. Employees and voluntary workers must therefore:

- a) Comply with safety rules, operating instructions and working procedures.
- b) Use protective clothing and equipment when it is required.
- c) Report any fault or defect in equipment immediately to the appropriate person.
- d) Report all accidents (however minor), injuries, near misses, or other potential hazards as soon as possible.
- e) Not misuse anything provided in the interests of Health & Safety.

4) Responsibility of hirers of Church buildings.

4a) Responsibility of hirers of the Church Hall.

A summary of our Health & Safety Policy together with specific details of the alarm system in the Hall will be affixed to the main internal notice board in the Hall and the attention of all hirers will be drawn to its existence and to the need to read it prior to commencing their activities. A copy of the policy is also on the St Peter's website. Attention will also be drawn to the hirer's responsibility for the safety of any portable electrical appliances bought onto the premises by them. A note drawing attention to these provisions will be sent to all hirers of the hall.

4b)Responsibility of hirers of the WI Hall.

A summary of our Health & Safety Policy together with specific details will be placed in the filing pocket in the Hall Kitchen and the attention of all hirers will be drawn to its existence and to the need to read it prior to commencing their activities. A copy of the policy is also on the St Peter's website. Attention will also be drawn to the hirer's responsibility for the safety of any portable electrical appliances bought onto the premises by them. A note drawing attention to these provisions will be sent to all hirers of the hall.

B: Organisation and responsibilities (Cont.)

5) Maximum numbers in Church buildings

In accordance with Health and Safety regulations on the maximum number of persons using the Church buildings shall be as defined below. It is the hirers responsibility to ensure that these numbers are not exceeded.

5a) WI Hall.

The maximum number of people in the hall at any one time shall not exceed 60 persons.

5b) Church Hall

The maximum number of people in the hall at any one time shall not exceed 240 persons.

5c) Church

The planned number of people in the Church at any one time should not exceed 323 persons (see the nominal seating plan overleaf).

Note: There may be a small number of special occasions where this number is exceeded. Where this number is exceeded, it is at the discretion of the Clergy. The Sides persons present shall carry out dynamic risk assessments before the service begins, and during the service advising the Clergy if there is a potential problem. Action shall be taken to mitigate that problem.

B: Organisation and responsibilities (Cont.)

SEATING LAYOUT IN CHURCH

Lady Chapel
Seating for choirs
Approx. 30

Organ area
Seating for choirs
Approx. 20

Z1= wheelchair position Total seats in pews = 273

					6	0
1	5	Wood		Wood	6	1
2	6	6	С	6	6	2
3	6	Z 4	Е	6	6	3
4	6	6	N	6	6	4
5	6	4	T	4	6	5
6	6	6	R	6	6	6
7	6	6	Е	6	6	7
8	6	6		6	6	8
9	6	4	A	4	6	9
10	6	6	I	4	6	10
11	6	6	S	6	6	11
12	6	6	L	4	6	12
			Е		6	13
	71 seats	60 seats		58 seats	84 seats	

Entrance Door

6) Responsibility of tenants.

Tenants of St Peter's Lodge, the Guides, and Burwood Preschool will be informed of the need for them to be responsible for their own Health & Safety Policy and related matters

C: Implementation

This section sets out our arrangements to minimise as far as practicable risks to Health & Safety of employees, voluntary workers, members of the congregation, visitors and contractors. Unless otherwise stated the provisions of this document apply to both the Church, Church Hall and the WI Hall.

1.0 Accidents and First Aid

A First Aid Box (and accident book) is located in the Kitchens of the Church, Church Hall, and WI Hall. All accidents and incidents are to be recorded in the relevant accident book and the Health & Safety Officer is to be informed on each occasion. Records of such accidents / incidents shall be stored in a secure location in the Church office for a period of seven years.

2.0 Fire Safety

Our obligations under the Regulatory Reform (Fire Safety) Order 2005 are to be complied with. In order to achieve this, we undertake to:

- 2.1 A Fire Risk Assessment will be completed on the Church every year by the Health & Safety Officer. A Fire Risk Assessment for all buildings will be completed every two years by a firm qualified in this field. Fire Risk Assessments will be redone on significant changes to contents or structure of the properties.
- 2.2 Check that a fire can be detected within a reasonable time and that people can be warned.
- 2.3 Check that people who may be in the buildings can get out safely including the provision of emergency lighting and fire exit signage.
- 2.4 Provide reasonable firefighting equipment.
- 2.5 Check that those in the building know what to do if there is a fire.
- 2.6 Check, once a quarter, that our firefighting equipment is in place and is serviceable, and there is an annual maintenance contract in place with a competent contractor who is a member of an approved body.

3.0 Fire Extinguishers

Fire extinguishers in the Church, Church Hall, and WI Hall are kept in the locations shown at Annex 4 of this document. The Health & Safety Officer is to check these extinguishers once a quarter to ensure that they are still in place and have not been discharged. These extinguishers are to be checked annually by a suitably competent contractor who is a member of an approved body.

4.0 Fire Alarm System.

There is a fire alarm system in operation in the Church Hall. A competent contractor who is a member of an approved body is to test this system annually. Monthly checks on the operation of one of the break glass points are to be carried out. The emergency lights in the Church, Church Hall, and WI Hall are to be checked annually by a competent contractor who is a member of an approved body, and the functioning of those lights is to be tested quarterly.

5.0 Evacuation procedure.

Our evacuation procedures are set out in Annex No 3 of this document. In Church those with specific responsibilities for services and the like, (e.g., the Vicar, Associate Priests, Readers and others who might be responsible for running services) are to meet annually to review, and if necessary, amend, these procedures. Practice evacuations are to be carried out, as far as possible, annually. At services where the congregation is likely to exceed 200 persons or if the congregants are unfamiliar with the evacuation procedure of the building verbal reminders are to be given to those involved with stewarding of the service, and safety announcements made by the leader of the service,

6.0 Action required upon discovering a fire.

If any fire is discovered:

- 6.1 Immediately raise the alarm.
- 6.2 Telephone the emergency services by telephoning 999.
- 6.3 Check the building for occupants.
- Attack the fire if possible, using the appliances provided, **but** without taking personal risk.
- 6.5 If it is not possible to attack the fire or if it is not clear which fire extinguisher to use, assist in the evacuation of the building, ensuring that all doors are closed behind you. The general rule is, people before property.
- 6.6 Evacuate to the designated assembly point.
- 6.7 Ensure clear access for the emergency services.

7.0 Electrical safety generally.

To assist in ensuring electrical safety we are to observe the following:

- 7.1 Portable electrical appliances, Plugs, Sockets and Cables are to be inspected biannually by the Health & Safety Officer to identify and eliminate any loose connections, worn flexes, or trailing leads. Every 5 years these items are to be inspected and tested by a competent contractor who is a member of an approved body.
- 7.2 Our fixed electrical system and Lightning Conductor is to be inspected and tested every five years by a competent contractor who is a member of an approved body.
- 7.3 Second-hand electrical goods shall not be sold unless they have been previously tested by a suitably qualified person.
 A register of all sales made shall be kept.

8.0 Duties of employees and voluntary workers in relation to electrical safety.

All employees and voluntary workers must:

- 8.1 Visually check all electrical equipment before use.
- 8.2 Report any faults immediately to the Health & Safety Officer.
- 8.3 Not attempt to repair faulty equipment.
- 8.4 Switch off and disconnect all electrical equipment when not in use for long periods.
- 8.5 Position and protect flexible cables so that they do not constitute a tripping hazard and are not subjected to mechanical damage.

9.0 Gas equipment safety.

Our three gas boilers and two gas radiators are to be inspected annually by a competent contractor who is a member of an approved body and any necessary remedial work is undertaken. There is a boiler in the boiler room beneath the Church, and one in the store cupboard next to the Parish Office, one in a storeroom off the Church main hall and the two gas radiators are located in the WI main hall.

10.0 Hazardous substances.

Where possible, hazardous substances are to be eliminated and replaced with safe alternatives. Where this is not possible, hazardous substances are to be locked away and used only by responsible persons with the appropriate training or experience. Personal protective equipment shall be used as directed by the instructions on the hazardous substance being used. COSHH data sheets shall be held for each hazardous substance held. All chemicals shall be stores in their original containers and must not be mixed or stored in unmarked containers.

11.0 Slips, trips and falls.

An inspection shall be made biannually by the Health & Safety Officer of all floors and stairs in the Church, Church Hall, WI Hall, and paths and steps in the Churchyard. Any defects likely to result in a slip, trip, or fall are to be identified and appropriate action recommended. Particular note is to be made of moss, algae, and leaves on paths. Bags of salt / grit are to be stored in or near to the Church and Church Hall and arrangements put in place to ensure that the entrance paths to both buildings are suitably gritted when snow or ice is expected.

12.0 Lighting.

An inspection of the Church is to be made quarterly by the Health & Safety Officer to ensure that all the lights in the Church, Church Hall, WI Hall and Churchyard are working and that the Church is adequately lit. Any bulbs above the height of 3 metres above floor level that require replacing will be replaced by a competent contractor who is a member of an approved body. Bulbs below this level that require replacing will be replaced under the direction of the Health & Safety Officer.

13.0 Working at high levels.

No work is to be carried out at high levels other than by approved contractors or competent volunteers, and then only subject to the necessary safety provisions being in place.

14.0 Food preparation.

The appropriate regulations governing the storage and preparation of foodstuffs are to be adhered to and all food handlers are to have adequate supervision. Before any preparation of food commences, all surfaces coming into contact with food are to be washed down and disinfected. Foodstuffs may only be prepared in the kitchens. Ensure that all hirers who wish to provide foodstuffs are advised of the facilities and procedures.

15.0 Manual Handling.

The need for manual handling is to be eliminated as far as reasonably practicable. Where this is not possible, a risk assessment is to be carried out and lifting aids, including trolleys, lifts and hoists are to be used as far as possible. Advice is to be given to those employees and voluntary workers who are required to undertake manual handling. Only those who have been authorised and received the necessary relevant advice are to undertake manual handling tasks.

16.0 Display screen equipment.

Assessments are to be carried out of the risks to those who habitually use computers or workstations so as to reduce those risks to the lowest level practicable. Factors to be considered when carrying out such risk assessments may include:

- 16.1 Stability and legibility of the screen.
- 16.2 Contrast and brightness of the screen.
- 16.3 Tilt and swivel of the screen.
- 16.4 Suitability of keyboards, desks, and chairs.
- 16.5 The workstation environment.
- 16.6 The user friendliness of the software.

17.0 Hazardous buildings / glazing.

All buildings are to be inspected biannually. Any defects are to be noted and remedied as soon as practicable. Care is to be taken to ensure that any necessary temporary measures to remove any immediate risk of accident or injury are put in place. Any glass in windows below waist height and in or beside doors below shoulder height is to be of safety material or be protected against breakage.

18.0 Safeguarding.

A separate Safeguarding Policy, "Promoting a Safer Church" as set out by the Church of England and adopted by the PCC is to be maintained by the Safeguarding Officer assisted by the Safeguarding committee. The policy is submitted to the Parochial Church Council annually for review, update and approval.

19.0 Tower

No-one shall enter the Tower without permission from the Vicar, Churchwardens, or Tower Captain (David Mealor) or Vice-Captain (Mrs Genebeth Webb). Nobody shall enter the Tower alone with the exception of the Vicar, Churchwardens, Tower Captain, Vice-Captain, Steeple Keeper, Health & Safety Officer or Mrs Dawn Howells, and then only if they have advised others or are carrying a working mobile phone. Noone is to enter the Bell Chamber alone unless someone capable of raising the alarm in the event of an accident is present in the Tower. The Fire Alarm repeater unit is NOT to be removed from its designated Mains Socket under any circumstances. A review of the purpose of access is to be carried out before entering the Bell Chamber.

20.0 Risk Assessments.

In the event of any of the following activities – or like activities being undertaken, a specific risk assessment is to be developed and carried in relation thereto:

- 20.1 Fetes and other events on external Church property. Hirers of Vauxmead are to carry out their own Risk Assessments.
- 20.2 Tower tours.
- 20.3 Bell ringing.
- 20.4 Sponsored walks and outings.
- 20.5 Churchyard maintenance.
- 20.6 Erection of temporary staging.
- 20.7 Whenever requested to do in relation to building maintenance, such an assessment to include a method of working statement.

Moreover, Risk Assessments are to be carried out annually in relation to the following activities:

- 20.8 Working alone in the Church, Church Hall, WI Hall, and the Vicarage.
- 20.9 Accepting persons into people's homes.
- 20.10 Handling cash and other valuables.

21.0 Contractors.

Anyone entering the Church, Church Hall, or WI Hall for the purpose of carrying out work, other than an employee or voluntary worker of the Church will be regarded as a Contractor. All Contractors including the self-employed shall abide by the following rules:

- 21.1 Have their own Health & Safety Policy (where required by law) and be able to provide a copy of the same.
- 21.2 Produce evidence that they have appropriate public and employee's liability insurance in place. A record of this evidence will be maintained.
- 21.3 Comply with the requirements of our Health & Safety Policy and co-operate with church officials in providing a safe system of operation.
- 21.4 Where plant and machinery are brought onto church premises by contractors, they must be able to show where necessary that the equipment has been inspected and tested to ensure its safe operation.
- 21.5 Contractors may only use sub-contractors or persons other than their own direct employees with the express permission of a church official. However, responsibility will remain with the contractors.
- 21.6 Contractors will be given detailed instructions regarding area's where they are permitted to work and the extent of the work they are authorised to take.

Annex No1: Diary of activities

Weekly - Church Hall and WI Hall

Check that the Fire Escape exits are clear of obstruction.

Monthly

Check operation of the alarm system in the Church Hall by testing one of the "break glass" points each month on a rotating basis.

Check operation of Fire Exit doors.

Quarterly

Check that the Fire Extinguishers are in place and have not been discharged. Check that all the lighting in the Church, Church Hall and WI Hall is working correctly, and have any defective lamps replaced.

Bi-annually

Carry out a comprehensive risk assessment (see check list of items – Annex No2). Check all buildings for defects.

Annually

Check of all Fire Extinguishers by a competent contractor.

Check Fire Alarm system in the Church Hall by a competent contractor.

Carry out checks of the emergency lighting by a competent contractor.

Carry out an emergency evacuation of the Church.

Carry out a risk assessment of all display screen equipment.

Submit updated Safeguarding Policy to the PCC for their approval.

Carry out a risk assessment on working alone in the Church, Church Hall and WI Hall, accepting people's homes, and handling cash and other valuables.

Biennial

Review our Health & Safety Policy

Quinquennial

A competent contractor who is a member of an approved body is to inspect and test the electrical systems, lightning conductor, and all portable electrical appliances.

Ad - Hoc

Review Health & Safety Policy if and when there are significant changes in relevant regulations or in the properties or the use to which they are put.

Ensure that access paths are suitable gritted when snow of ice is likely to occur. Carry out a risk assessment before any activities such as listed in section C20 are undertaken.

Carry out a risk assessment before any activity likely to involve manual handling is undertaken.

Annex No2: Check list for Biannual Risk Assessments

List of items to be checked:

Safety

- 1.0 Inspect leads, plugs, earth continuity, and safety of all portable electrical appliances.
- 2.0 Test Socket outlets.
- 3.0 Check slips and trips.
- 4.0 Check floor surfaces for slippery surfaces.
- 5.0 Note any changes in floor level.
- 6.0 Check for adequate heat, light, and ventilation.
- 7.0 Ensure stairways are adequate and clear.
- 8.0 Check for danger from glass.
- 9.0 Check for any hazardous substances.
- 10.0 Check First Aid equipment is in date and accessible.
- 11.0 Check Accident Book. Note any use over previous 6 months.
- 12.0 Check that all ladders are in good condition.
- 13.0 Visually check permanent electrical installation.
- 14.0 Check Church, Church Hall and WI Hall environments for hazards.

Fire Risks

- 15.0 Identify any risks from combustible materials.
- 16.0 Identify any risks of ignition and fuel. Minimise danger.
- 17.0 Consider impact of 16.0 on people including neighbours.
- 18.0 Check that a fire can be detected in reasonable time.
- 19.0 Check that all fire exits and routes are obvious and kept clear.
- 20.0 Check there is an effective means of keeping fire doors closed.
- 21.0 Check that firefighting equipment is securely in place, clearly marked, and that no fire extinguishers have been discharged.
- 22.0 Check that safety torches are provided and working.
- 23.0 Check that our evacuation procedures are clearly displayed.

Annex No2: Check list for Biannual Risk Assessments (Cont.)

List of locations to be checked

Church

Porch

Tower

Nave

Lady Chapel

Music area

Music cupboard

Chancel

Vestry

Boiler room

Violet Sedgbeer room, Kitchen, and Toilet

Externally including Sheds and Lych Gate

Church Hall

Entrance and corridor

Counselling room

Kitchen

Main Hall

Rooms and Cupboards off the hall

Stores off the corridor

Ladies Toilet

Gentleman's Toilet

Disabled Toilet

Parish Office

External premises

WI Hall

Entrance

Kitchen

Main Hall

Rooms and Cupboards off the hall (with the exception of the WI Office)

Toilet

Stage

External premises

Annex No3: Evacuation procedures

3a) Evacuation of the Church in an Emergency

The chance of there being a major fire or other such incident in church, requiring emergency evacuation is remote but we must always be ready for such an eventuality. There are two main escape doors. The Porch entrance doors, and the door next to the Vicar's Vestry. They are marked with Green Emergency Exit signs and have emergency lighting so that the exits will remain lit even if there is a complete power failure.

The following notes set out a simple procedure to be followed in the event of having to evacuate the Church.

The person in charge of the service will make an announcement to vacate the building.

Members of the Congregation in the front part of the South aisle (those close to the Music area Vestry will be expected to exit via the door next to the Vicar's vestry. These pews have been specifically marked as requiring the occupants to use the Vestry exit. However, those with wheelchairs shall use the Main exit as must all other members of the congregation.

There are two overriding requirements if our evacuation procedure is to be effective.

Those members of the congregation who know the procedure for evacuation must immediately make sure that those around them are clear what they should do.

Ensure that once they are through the main doors to safety, they keep on moving away from the building so that those who are following can also get out safely.

Once outside the building keep within the Churchyard boundary and make your way to the Burwood Road wall to the right of the path as you exit the Church. NOT onto Burwood Road which may cause a traffic accident.

The Health & Safety Officer, Church Warden, Service Co-ordinator or Worship Leader (in that order) if they are in Church, are responsible for making sure that all persons have evacuated the building (activating the Tower warning buzzer), electric power is switched off and all outer doors are closed. These actions are only to be done if it is safe to complete them. That person is also responsible for making sure that the emergency services are called.

NB: It is regarded as too difficult to reach the gas control valve in the boiler room.

Annex No3b: Evacuation of the Church Hall in an Emergency

The following will be posted on the main notice board in the hall:

The chance of there being a major fire or other such incident in the Church Hall requiring emergency evacuation is small but we must always be ready for such an eventuality. There are 4 main emergency escape doors. Three in the hall itself and one in the corridor next to the kitchen.

In the Hall the escape door at the far end of the Hall is suitable for wheelchair users. They are marked with green emergency exit signs and the wheelchair emergency exit has a green sign with a wheelchair.

There is also an Emergency Exit in the Parish Office. In addition, the main entrance door can also be used.

The following notes set out the simple procedure to be followed in the event of an evacuation of the hall.

On hearing the alarm check if it is possible to extinguish the fire using the fire extinguishers provided but without taking personal risk.

If it is not possible to extinguish the fire or if it is not clear which fire extinguisher to use, assist in the evacuation of the Hall by the nearest exit. If it is safe to do so check the building for occupants especially in the toilets. On leaving the building, please close all doors behind you.

Once outside the building keep moving until you get to the gate and then turn right and make your way to the Memorial Garden next door. Do not go onto Burwood Road as this might cause a traffic accident.

Telephone the emergency services by dialling 999 as soon as possible.

The Memorial Garden is the designated assembly point for the Church Hall evacuation.

Annex No3c: Evacuation of the WI Hall in an Emergency

The following will be posted on the main notice board in the hall:

The chance of there being a major fire or other such incident in the WI Hall requiring emergency evacuation is small but we must always be ready for such an eventuality. There are emergency escape doors. The entrance, and one at the far (left hand) end of the main hall

The escape door at the far (left hand) end of the main hall is suitable for wheelchair users. They are both marked with green emergency exit signs.

The following notes set out the simple procedure to be followed in the event of an evacuation of the hall.

On hearing an alarm call, check if it is possible to extinguish the fire using the fire extinguishers provided but without taking personal risk.

If it is not possible to extinguish the fire or if it is not clear which fire extinguisher to use, assist in the evacuation of the Hall by the nearest exit. If it is safe to do so check the building for occupants especially in the kitchen, office, store room or toilet. On leaving the building, please close all doors behind you.

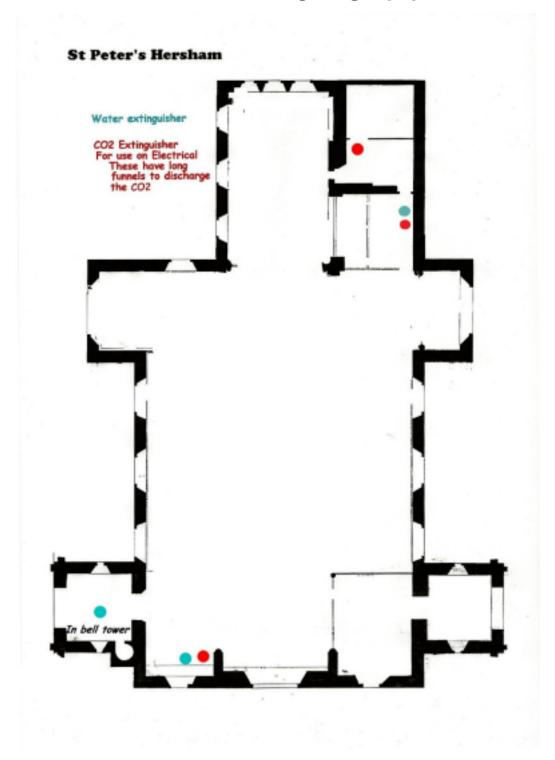
Once outside the building keep moving and make your way to assemble on Back Green.

Telephone the emergency services by dialling 999 as soon as possible.

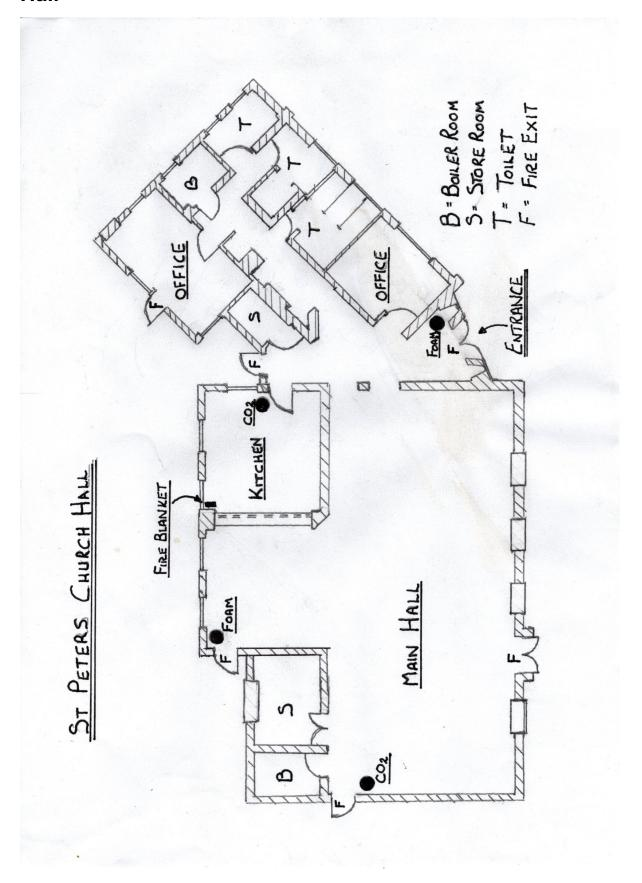
Back Green is the designated assembly point for the WI Hall evacuation.

Annex 4: Location of Firefighting equipment in Church Buildings

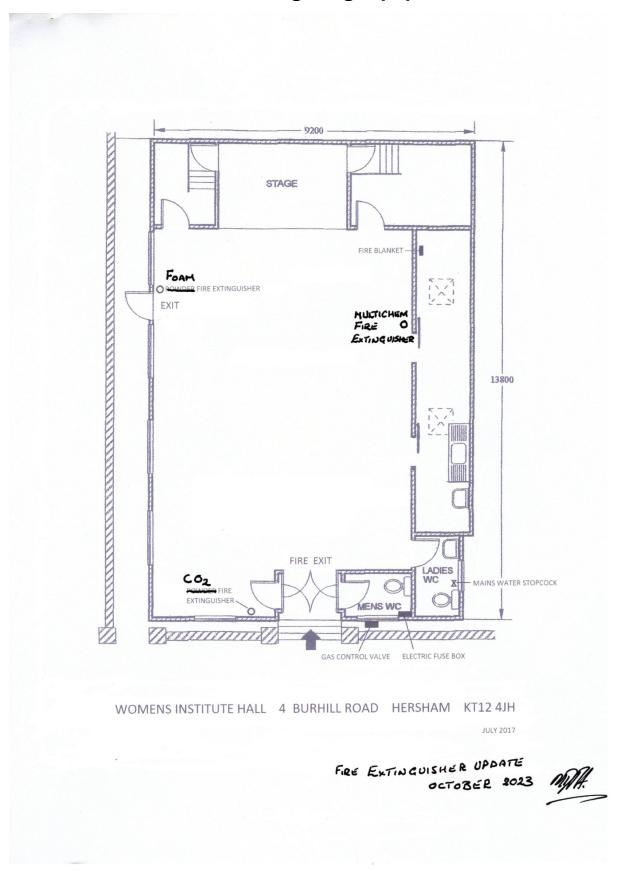
Annex 4a: Location of Firefighting equipment in Church



Annex 4b: Location of Firefighting equipment in Church Hall



Annex 4c: Location of Firefighting equipment in WI Hall



Sachie Richardson

End of Document